Table Showing Analysis Of Evaluation Of Quality Of Teacher And Teaching Style

Name Of Teacher :- Dr. S. R. Kahate

		Very				
	Excellent	good	good	Fair	Average	Total
Knowledgee	16	15	10	5	4	50
understanding	15	13	12	7	3	50
willing to help	18	14	10	6	2	50
style of presentation	16	15	10	6	3	50
motivate in subject	20	15	8	4	3	50
overall teaching effectiveness	19	14	10	5	2	50

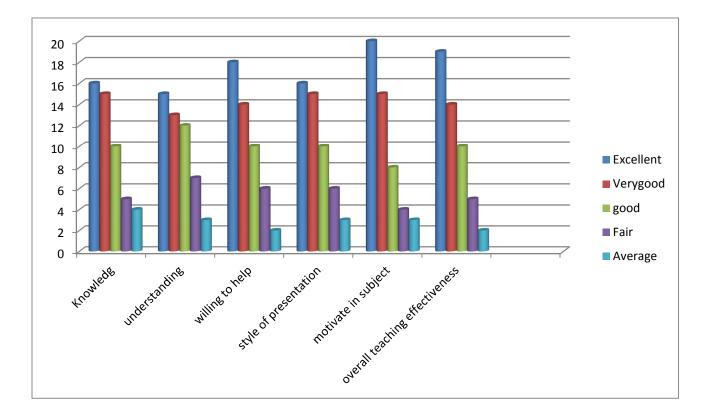


Table Showing Analysis Of Evaluation Of Quality Of Teacher And Teaching Style

Name Of Teacher :- Dr. S. N. Jawale

		Very				
	Excellent	good	good	Fair	Average	Total
Knowledge	15	13	12	7	4	51
understanding	14	15	10	6	5	50
willing to help	15	14	11	7	3	50
style of presentation	17	12	8	8	5	50
motivate in subject	15	12	10	9	4	50
overall teaching effectiveness	13	14	12	7	4	50

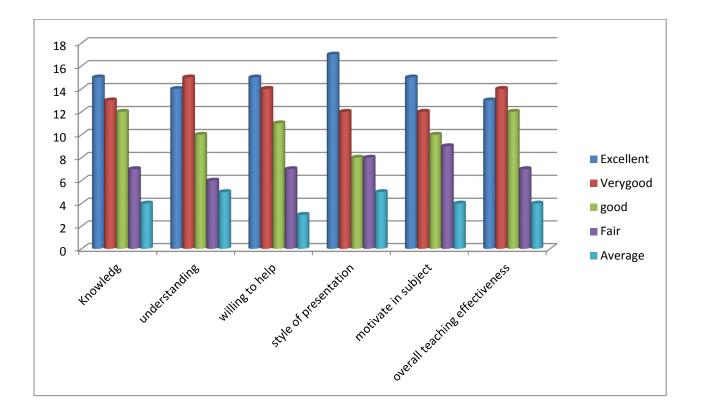


Table Showing Analysis Of Evaluation Of Quality Of Teacher And Teaching Style

Name Of Teacher :- Dr. D.T.Shende

		Very				
	Excellent	good	good	Fair	Average	Total
Knowledge	18	12	10	6	4	50
understanding	11	12	14	8	5	50
willing to help	21	15	8	4	2	50
style of presentation	17	15	14	2	2	50
motivate in subject	18	14	12	4	2	50
overall teaching effectiveness	16	12	12	7	3	50

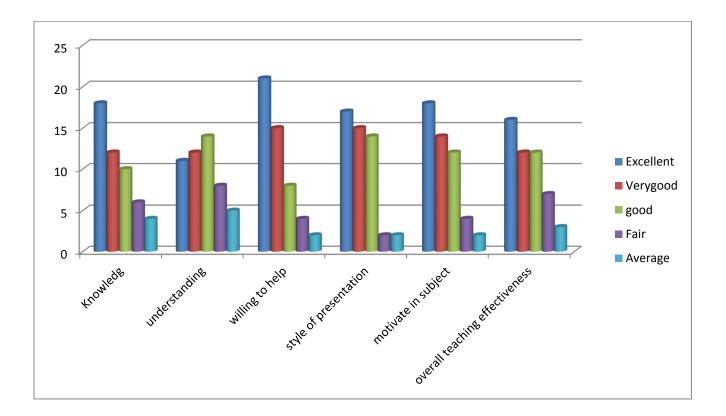


Table Showing Analysis Of Evaluation Of Quality Of Teacher And Teaching Style

Name Of Teacher :- Dr. K.S.Manmode

Academic Year :- 2018- 2019

Dr.K.S.Manmode

		Very				
	Excellent	good	good	Fair	Average	Total
•	16	15	10	5	4	50
understanding	21	10	11	6	2	50
willing to help	19	14	10	4	3	50
style of presentation	13	14	16	5	2	50
motivate in subject	15	13	11	8	3	50
overall teaching effectiveness	14	13	14	5	4	50

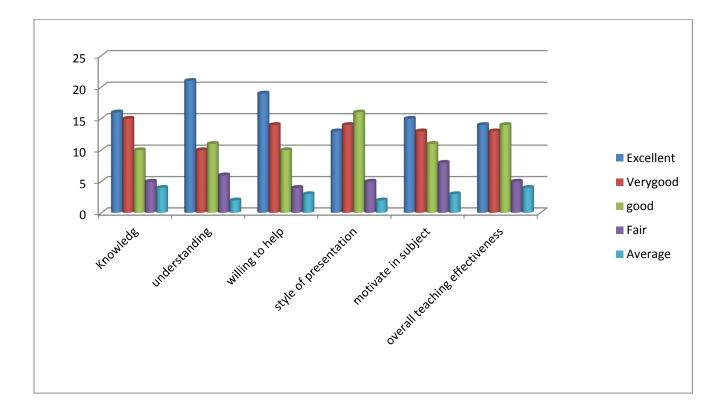


Table Showing Analysis Of Evaluation Of Quality Of Teacher And Teaching Style

Name Of Teacher :- Dr. .L.B. Jadhav

		Very				
	Excellent	good	good	Fair	Average	Total
Knowledge	13	18	11	5	3	50
understanding	14	12	15	5	4	50
willing to help	21	12	12	3	2	50
style of presentation	15	12	10	8	5	50
motivate in subject	13	12	15	7	3	50
overall teaching effectiveness	17	12	14	5	2	50

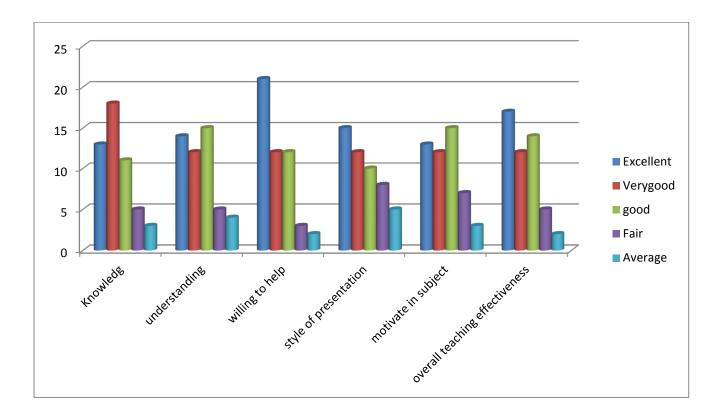


Table Showing Analysis Of Evaluation Of Quality Of Teacher And Teaching Style

Name Of Teacher :- Dr. R.B.Kabhe

		Very				
	Excellent	good	good	Fair	Average	Total
Knowledge	18	12	11	7	2	50
understanding	13	12	12	8	5	50
willing to help	14	13	16	5	2	50
style of presentation	12	13	15	7	3	50
motivate in subject	12	15	11	8	4	50
overall teaching effectiveness	12	17	18	2	1	50

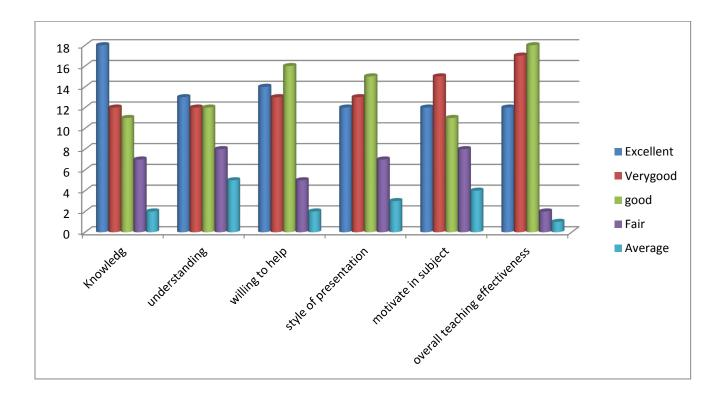


Table Showing Analysis Of Evaluation Of Quality Of Teacher And Teaching Style

Name Of Teacher :- Pro. P.M.Gorde

		Very				
	Excellent	good	good	Fair	Average	Total
Knowledge	18	12	15	3	2	50
understanding	14	15	12	8	1	50
willing to help	20	13	12	3	2	50
style of presentation	15	16	14	3	2	50
motivate in subject	16	12	10	8	4	50
overall teaching effectiveness	17	15	14	3	1	50

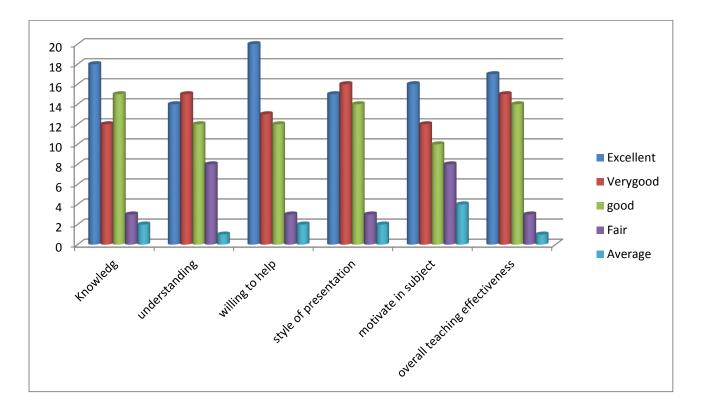


Table Showing Analysis Of Evaluation Of Quality Of Teacher And Teaching Style

Name Of Teacher :- Prof. M.G.Chonde

		Very				
	Excellent	good	good	Fair	Average	Total
Knowledge	18	12	10	8	2	50
understanding	15	12	14	7	2	50
willing to help	19	13	15	2	1	50
style of presentation	18	15	10	5	2	50
motivate in subject	13	12	15	8	2	50
overall teaching effectiveness	16	12	14	7	1	50

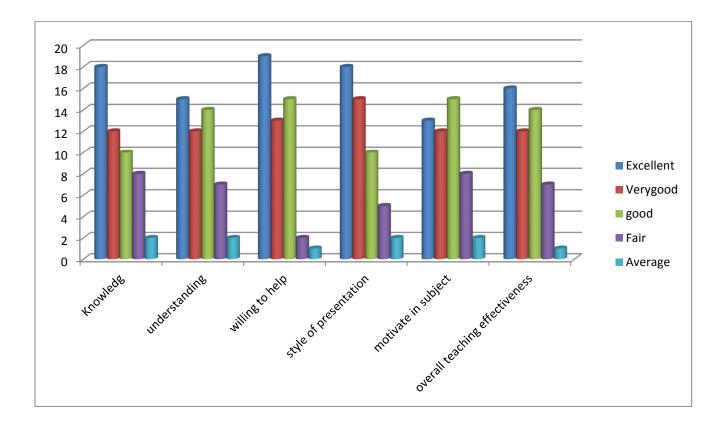


Table Showing Analysis Of Evaluation Of Quality Of Teacher And Teaching Style

Name Of Teacher :- Prof. V.Wankhede

		Very				
	Excellent	good	good	Fair	Average	Total
Knowledge	13	10	15	8	4	50
understanding	12	14	12	7	5	50
willing to help	15	12	11	7	5	50
style of presentation	12	14	12	8	4	50
motivate in subject	12	15	16	4	3	50
overall teaching effectiveness	15	14	13	7	1	50

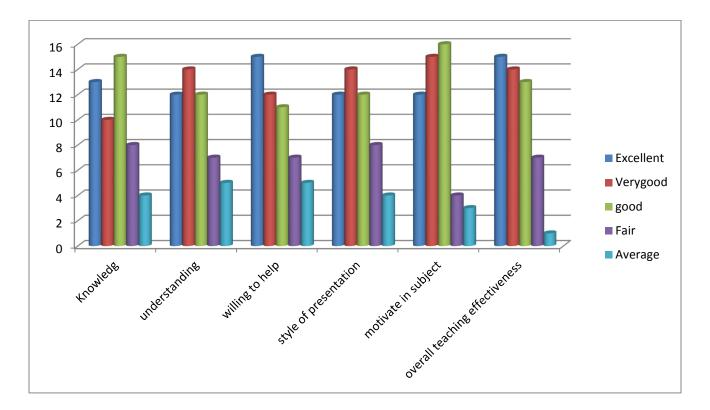


Table Showing Analysis Of Evaluation Of Quality Of Teacher And Teaching Style

Name Of Teacher :- Prof. H.Khandekar

		Very				
	Excellent	good	good	Fair	Average	Total
Knowledge	14	12	11	8	5	50
understanding	12	10	14	8	6	50
willing to help	14	13	12	7	4	50
style of presentation	15	14	10	8	3	50
motivate in subject	12	14	11	7	6	50
overall teaching effectiveness	12	15	16	5	2	50

